

The Corporation of the Town of Erin Financial Statements For the year ended December 31, 2019

	Contents
The Corporation of the Town of Erin	
Independent Auditor's Report	3
Consolidated Statement of Financial Position	5
Consolidated Statement of Operations and Accumulated Surplus	6
Consolidated Statement of Changes in Net Financial Assets	7
Consolidated Statement of Cash Flows	8
Summary of Significant Accounting Policies	9
Notes to Financial Statements	13
Schedule of Deferred Revenue	29



Tel: 519-941-0681 Fax: 519-941-8272 www.bdo.ca BDO Canada LLP 163 First St. Orangeville, ON L9W 3J8

Independent Auditor's Report

To the Members of Council, Inhabitants and Ratepayers of the Corporation of the Town of Erin

Opinion

We have audited the financial statements of the Corporation of the Town of Erin (the municipality), which comprise the consolidated statement of financial position as at December 31, 2019, and the consolidated statements of operations and accumulated surplus, changes in net financial assets and cash flows for the year then ended, and notes to the financial statements, including a summary of significant accounting policies.

In our opinion, the accompanying financial statements present fairly, in all material respects, the consolidated financial position of the municipality as at December 31, 2019, and its consolidated results of its operations, its consolidated change in net financial assets and its consolidated cash flows for the year then ended in accordance with Canadian public sector accounting standards.

Basis for Opinion

We conducted our audit in accordance with Canadian generally accepted auditing standards. Our responsibilities under those standards are further described in the *Auditor's Responsibilities for the Audit of the Financial Statements* section of our report. We are independent of the municipality in accordance with the ethical requirements that are relevant to our audit of the financial statements in Canada, and we have fulfilled our other ethical responsibilities in accordance with these requirements. We believe that the audit evidence we have obtained is sufficient and appropriate to provide a basis for our opinion.

Responsibilities of Management and Those Charged with Governance for the Consolidated Financial Statements

Management is responsible for the preparation and fair presentation of the consolidated financial statements in accordance with Canadian public sector accounting standards, and for such internal control as management determines is necessary to enable the preparation of consolidated financial statements that are free from material misstatement, whether due to fraud or error.

In preparing the consolidated financial statements, management is responsible for assessing the municipality's ability to continue as a going concern, disclosing, as applicable, matters related to going concern and using the going concern basis of accounting unless management either intends to liquidate the municipality or to cease operations, or has no realistic alternative but to do so.

Those charged with governance are responsible for overseeing the municipality's financial reporting process.

Auditor's Responsibilities for the Audit of the Consolidated Financial Statements

Our objectives are to obtain reasonable assurance about whether the consolidated financial statements as a whole are free from material misstatement, whether due to fraud or error, and to issue an auditor's report that includes our opinion. Reasonable assurance is a high level of assurance, but is not a guarantee that an audit conducted in accordance with Canadian generally accepted auditing standards will always detect a material misstatement when it exists. Misstatements can arise from fraud or error and are considered material if, individually or in the aggregate, they could reasonably be expected to influence the economic decisions of users taken on the basis of these consolidated financial statements.



As part of an audit in accordance with Canadian generally accepted auditing standards, we exercise professional judgment and maintain professional skepticism throughout the audit. We also:

- Identify and assess the risks of material misstatement of the consolidated financial statements, whether due to fraud or error, design and perform audit procedures responsive to those risks, and obtain audit evidence that is sufficient and appropriate to provide a basis for our opinion. The risk of not detecting a material misstatement resulting from fraud is higher than for one resulting from error, as fraud may involve collusion, forgery, intentional omissions, misrepresentations, or the override of internal control.
- Obtain an understanding of internal control relevant to the audit in order to design audit
 procedures that are appropriate in the circumstances, but not for the purpose of
 expressing an opinion on the effectiveness of the municipality's internal control.
- Evaluate the appropriateness of accounting policies used and the reasonableness of accounting estimates and related disclosures made by management.
- Conclude on the appropriateness of management's use of the going concern basis of accounting and, based on the audit evidence obtained, whether a material uncertainty exists related to events or conditions that may cast significant doubt on the municipality's ability to continue as a going concern. If we conclude that a material uncertainty exists, we are required to draw attention in our auditor's report to the related disclosures in the consolidated financial statements or, if such disclosures are inadequate, to modify our opinion. Our conclusions are based on the audit evidence obtained up to the date of our auditor's report. However, future events or conditions may cause the municipality to cease to continue as a going concern.
- Evaluate the overall presentation, structure and content of the consolidated financial statements, including the disclosures, and whether the consolidated financial statements represent the underlying transactions and events in a manner that achieves fair presentation.
- Obtain sufficient appropriate audit evidence regarding the financial information of the
 entities or business activities within the municipality to express an opinion on the
 consolidated financial statements. We are responsible for the direction, supervision and
 performance of the group audit. We remain solely responsible for our audit opinion.

We communicate with those charged with governance regarding, among other matters, the planned scope and timing of the audit and significant audit findings, including any significant deficiencies in internal control that we identify during our audit.

Chartered Professional Accountants, Licensed Public Accountants

Orangeville, Ontario October 6, 2020

The Corporation of the Town of Erin Consolidated Statement of Financial Position

December 31	2019	2018
Financial assets		
Cash (Note 1)	\$ 1,067,110 \$	
Investments (Note 2)	9,325,338	7,793,885
Taxes receivable	2,342,022	2,159,512
Trade and other receivable	1,227,046	1,070,020
Long-term receivables (Note 3)	23,095	25,377
	13,984,611	13,486,466
Liabilities		
Accounts payable and accrued liabilities	1,502,995	1,695,659
Post-employment benefits (Note 4)	(9,526)	1,927
Deferred revenue (Page 29)	3,476,539	3,832,510
Long-term liabilities (Note 5)	3,603,852	3,931,801
Long term dubities (Note 5)	3,003,032	3,751,001
	8,573,860	9,461,897
Net financial assets	5,410,751	4,024,569
Non financial assets		
Prepaid expenses	55,376	62,271
Tangible capital assets (Note 6)	49,118,325	49,034,677
	49,173,701	49,096,948
	-	
Accumulated surplus (Note 7)	\$54,584,452 \$	53,121,517

The Corporation of the Town of Erin Consolidated Statement of Operations and Accumulated Surplus

For the year ended December 31		2019	2019		2018
		Budget (Note 11)	Actual		Actual
Revenue					
Taxation	\$	7,298,045	\$ 7,297,549	\$	6,980,091
Fees and user charges	•	2,183,030	2,049,076	•	2,383,585
Grants (Note 9)		1,408,504	2,070,926		1,409,669
Other income (Note 10)		1,340,200	2,419,855		2,399,965
		12,229,779	13,837,406		13,173,310
Fire					
Expenses Conoral government		2 224 044	2 000 068		2 022 640
General government Protection services		2,236,066 1,595,362	2,099,068 1,587,023		2,032,649 1,548,548
Transportation services		4,398,075	5,056,401		4,659,122
Environmental services		1,228,287	1,689,435		1,588,221
Health services	1	4,000	3,033		1,416
Recreation and cultural services	1	1,553,793	1,365,859		1,069,139
Planning and development		546,200	573,652		398,551
		1			
		11,561, <mark>783</mark>	12,374,471		11,297,646
	_	\			
Annual surplus (Note 11)	7	667,996	1,462,935		1,875,664
Accumulated surplus, beginning of year	1	53,121,517	53,121,517		51,245,853
	1				
Accumulated surplus, end of year	\$	53,789,513	\$54,584,452	\$	53,121,517

The Corporation of the Town of Erin Consolidated Statement of Changes in Net Financial Assets

For the year ended December 31		2019	2019 2019		
		Budget (Note 11)	Actual	Actual	
Annual surplus (Page 6)	\$	667,996	\$ 1,462,935	\$ 1,875,664	
Acquisition of tangible capital assets Amortization of tangible capital assets Gain on sale of tangible capital assets Proceeds on disposal of capital assets		(1,698,800) 2,570,389 -	(2,658,175) 2,570,389 (27,506) 31,644	(2,255,369) 2,495,019 (1,083,300) 1,229,511	
		871,589	(83,648)	385,861	
Change in prepaid expenses			6,895	(11,504)	
Increase (decrease) in net financial assets	1	1,539,585	1,386,182	2,250,021	
Net financial assets, beginning of the year	30	-	4,024,569	1,774,548	
Net financial assets, end of the year	\$	1,539,585	\$ 5,410,751	\$ 4,024,569	

The Corporation of the Town of Erin Consolidated Statement of Cash Flows

For the year ended December 31	2019 2018
Cash provided by (used in)	
Operating activities Annual surplus Items not involving cash Change in post-employment benefits Amortization Deferred revenue recognized Gain on sale of capital assets	\$ 1,462,935 \$ 1,875,664 (11,453) (126,145) 2,570,389 2,495,019 (1,658,522) (838,792) (27,506) (1,083,300)
	2,335,843 2,322,446
Changes in non-cash working capital balances Taxes receivable Trade and other receivable Accounts payable and accrued liabilities Deferred revenue received Prepaid expenses Capital transactions Cash used to acquire capital assets Proceeds on sale of capital assets Investing activities Acquisition of investments	(182,510) 33,838 (157,026) (57,169) (192,664) (660,310) 1,302,551 1,616,806 6,895 (11,504) 777,246 921,661 3,113,089 3,244,107 (2,658,175) (2,255,369) 31,644 1,229,511 (2,626,531) (1,025,858)
Proceeds on disposal of investments Repayments of long-term receivables	18,300,000 16,000,000 2,282 1,465
	(1,529,171) (2,038,481)
Financing activities Repayment of long-term liabilities	(327,949) (321,414)
Net change in cash and cash equivalents	(1,370,562) (141,646)
Cash and cash equivalents, beginning of year	2,437,672 2,579,318
Cash and cash equivalents, end of year	\$ 1,067,110 \$ 2,437,672

December 31, 2019

Management Responsibility

The management of The Corporation of the Town of Erin has prepared and is responsible for the integrity, objectivity and accuracy of the financial information presented in these consolidated financial statements. The Council reviews and approves the consolidated financial statements.

Basis of Accounting

The consolidated financial statements have been prepared in accordance with Canadian public sector accounting standards as established by the Public Sector Accounting Board of the Chartered Professional Accountants of Canada as prescribed by the Ministry of Municipal Affairs and Housing.

Revenues and expenses are reported on the accrual basis of accounting. The accrual basis of accounting recognizes revenues as they become available and measurable; expenses are recognized as they are incurred and measurable as a result of receipt of goods or services and the creation of a legal obligation to pay.

Basis of Consolidation

The consolidated statements reflect the assets, liabilities, revenues and expenses of all municipal organizations, committees, and boards which are owned or controlled by Council. All interfund assets and liabilities and revenues and expenses have been eliminated on consolidation.

The following boards are controlled by Council and have been consolidated:

Town of Erin Business Improvement Area Ballinafad Community Centre

Use of Estimates

The preparation of consolidated financial statements in accordance with Canadian public sector accounting standards requires management to make estimates that affect the reported amounts of assets and liabilities at the date of the financial statements, and the reported amounts of revenues and expenses during the reporting period. Estimates are used when accounting for items such as accrued grant receivables, accrued liabilities, amortization, taxation revenue, postemployment benefits and solid waste landfill closure and post-closure costs. By their nature, these estimates are subject to measurement uncertainty and actual results could differ from management's best estimates as additional information becomes available in the future.

Cash and Cash Equivalents

The Town considers all short term, highly liquid investments with an original maturity of six months or less to be cash equivalents.

100%

100%

December 31, 2019

Tangible Capital Assets

Tangible capital assets are recorded at cost less accumulated amortization. Costs include all amounts that are directly attributable to acquisition, construction, development or betterment of the asset. Amortization is provided over the estimated useful life of the assets, using the straight-line method. The useful life of the assets is based on estimates made by Council. The following rates are used:

Land improvements	15 years
Building	40 years
Vehicles	10 to 20 years
Furniture and equipment	5 to 20 years
Roads	20 to 40 years
Bridges and infrastructure	40 to 75 years

Tangible capital assets received as contributions are recorded at fair value at the date of receipt and also are recorded as revenue.

Deferred Revenue

Revenue Recognition

Revenue restricted by legislation, regulation, or agreement and not available for general municipal purposes is reported as deferred revenue on the consolidated statement of financial position. The revenue is reported on the consolidated statement of operations and accumulated surplus in the year in which it is used for the specified purpose.

Fees and user charges are recognized when the related service is provided.

Other income is recorded upon sale of goods or provision of services when collection is reasonably assured.

Investment income earned on surplus funds (other than obligatory reserve funds) are reported in the period earned. Investment income earned on obligatory reserve funds is added to the fund balance and forms part of the respective deferred revenue balances.

Taxation and Related Revenues

Property tax billings are prepared by the Town based on assessment rolls issued by the Municipal Property Assessment Corporation. Tax rates are established annually by Town Council, incorporating amounts to be raised for local services. A normal part of the assessment process is the issue of supplementary assessment rolls, which provide updated information with respect to changes in property assessment. Once a supplementary assessment roll is received, the Town determines the taxes applicable and renders supplementary tax billings.

December 31, 2019

Taxation and Related Revenues

Assessments and the related property taxes are subject to appeal. Taxes are recorded at estimated amounts when they meet the definition of an asset, have been authorized and the taxable event occurs. For property taxes, the taxable event is the period for which the tax is levied. Taxes receivable are recognized net of an allowance for anticipated uncollectable amounts.

The Town is entitled to collect interest and penalties on overdue taxes. These revenues are recorded in the period the interest and penalties are levied.

Government Transfers

Government transfers are recognized as revenue in the financial statements when the transfer is authorized and any eligibility criteria are met, except to the extent that transfer stipulations give rise to an obligation that meets the definition of a liability. Transfers are recognized as deferred revenue when transfer stipulations give rise to a liability. Transfer revenue is recognized in the statement of operations as the stipulation liabilities are settled.

Liability for Contaminated Sites

A contaminated site is a site at which substances occur in concentrations that exceed the maximum acceptable amounts under an environmental standard. Sites that are currently in productive use are only considered a contaminated site if an unexpected event results in contamination. A liability for remediation of contaminated sites is recognized when the oganization is directly responsible or accepts responsibility; it is expected that future economic benefits will be given up; and a reasonable estimate of the amount can be made. The liability includes all costs that directly attribute to remediation activities including post remediation operations, maintenance and montoring. The liability is recorded net of any expected recoveries. There are no sites that are not in prouctive use where a liability needs to be recognized.

County and School Board

The municipality collects taxation revenue on behalf of the school boards and the County of Wellington. The taxation, other revenues, expenses, assets and liabilities with respect to the operations of the school boards and the County of Wellington are not reflected in these financial statements.

Non-Financial Assets

Tangible capital and other non-financial assets are accounted for as assets by the municipality because they can be used to provide services in future periods. These assets do not normally provide resources to discharge the liabilities of the organization unless they are sold.

December 31, 2019

Intangible Assets

Intangible assets, art and historic treasures, and items inherited by right of the Crown, such as Crown lands, forests, water, and mineral resources, are not recognized in these financial statements.

Post-Employment Benefits

The contributions to the Ontario Municipal Employers Retirement System ('OMERS"), a multi-employer defined benefit plan are expensed when contributions are due.

The municipality provides post-employment health, dental, and life insurance benefits to eligible retired employees. The costs of the defined pension benefits that accumulate over the period of service provided by employees are actuarially determined using the projected benefit method prorated on services based on management's best estimate of retirement ages, inflation rates, investment returns, interest rates, wage and salary escalation, insurance and health care costs trends, employee turnover and mortality.

Trust Funds

Funds held in trust by the municipality, and their related operations, are not included in these financial statements. The financial activity and position of the trust funds are reported separately on the trust funds statement of continuity and balance sheet.

December 31, 2019

1.	Cash	 2019					
	Unrestricted Restricted	\$ 201,402 S 865,708	5 541,700 1,895,972				

\$ 1,067,110 \$ 2,437,672

The municipality has internally and externally restricted funds that are segregated and will be used only for specific purposes. The municipality's bank accounts are all held at one financial institution.

Investments 2.

Unrestricted One Investment Program high interest savings account earning 2.415% (2018 - 1.15% to 2.415%)

Meridian GICs, 3%, maturing May 2020

2019 2018 **\$ 7,714,500 \$ 7,7**93,885 1,610,838 **9,325,338** \$ 7,793,885

Investments have a market value of \$9,325,338 (2018 - \$7,861,753) at the end of the year.

Long-Term Receivables

	2019	2018
Loan receivable, East Wellington Family Health Team, 0%, due upon termination of lease.	18,113	18,113
Tile drainage loan, 6%, annual repayment of \$2,717, due November		

2021 4,982 7,264 23,095 \$ 25,377

December 31, 2019

4. Post-Employment Benefits

The Town of Erin sponsors a defined benefit plan for retirement benefits other than pensions to substantially all employees. The plan provides extended health care, dental and life insurance benefits to employees to a maximum of age 65. Total benefit payments paid by the Town on behalf of retirees during the year were \$27,660 (2018 - \$31,132). The employee benefits assets as at December 31, 2019 are \$9,526 (2018 - \$(1,927)).

Actuarial valuations for accounting purposes are performed using the projected benefit method, pro-rated on services. The most recent actuarial report was prepared as at December 31, 2018.

During the course of the actuarial valuation, management clarified that retiree benefits were eliminated in 2016 for all active employees. Only 4 remaining retirees on benefit will retain the retiree benefits until age 65. The impact of this plan change resulted in a negative plan amendment cost at December 31, 2018. The negative plan amendment cost is amortized over 2 years, resulting in a post-employment benefit asset.

The post-employment benefit asset include the following components:

	/ / \		2019	2018
A saw and be an effit ability of an			20 / E2 . C	E4 / EE
Accrued benefit obligation Unamortized actuarial losses		,	28,652 \$ (38,178)	54,655 (52,728)
			, ,	(- , - ,
Post-employment liability (asset)		\$	(9,526) \$	1,927

The actuarial valuation was based on a number of assumptions about future events, such as inflation rates, medical inflation rates, wage increases, employee turnover and mortality rates.

The assumptions used reflect management's best estimates. The post-employment benefit liability was determined using a discount rate of 2.75% (2018 - 2.75%). For extended health care costs, a 6.4167% annual rate of increase was assumed for 2019, reducing 0.33% per year to an ultimate rate of increase of 4.0% per year for 2020. For dental costs, a 3.75% annual rate of increase was assumed.


The total expenses related to retirement benefits other than pensions include the following components:

	 2019	2018
Current period benefit cost Amortization of actuarial loss	\$ - 14,550	\$ 6,440 (115,456)
Retirement benefit expense Interest costs	 14,550 1,130	(109,016) 7,010
Total expense for the year	\$ 15,680	\$ (102,006)

December 31, 2019

5. Long-Term Liabilities

The balance of long-term liabilities reported on the consolidated statement of financial position is made up of the following:



Principal payments for the next 5 fiscal years and thereafter are as follows:

2020	\$ 331,962
2021	\$ 339,952
2022	\$ 1,258,268
2023	\$ 216,182
2024	\$ 221,133
Thereafter	\$ 1,236,355
	\$ 3,603,852

Interest expense in the amount of \$106,752 (2018 - \$114,843) has been recognized on the consolidated statement of operations and accumulated surplus.

December 31, 2019

6. Tangible Capital Assets

														2019
Cost, beginning of		Land		Buildings		Vehicles		Roads	Fu	rniture and equipment		Bridges and frastructure	Assets under construction	Total
year	\$	8,617,393	\$	15,589,276	\$	5,352,396	\$	44,785,552	\$	2,611,386	\$	17,350,113	\$ 214,972	\$ 94,521,088
Additions		10,172		136,505		877,139		417,004	V	153,250		189,326	874,779	2,658,175
Disposals		-		(16,067)		(190,161)			1			(14,474)	-	(220,702)
Transfers		49,663		340,585			1	/	1	-		-	(390,248)	
Cost, end of year Accumulated amortization.		8,677,228		16,050,299		6,039,374)	45,202,556		2,764,636		17,524,965	699,503	96,958,561
beginning of year		1,304,765		8,249,612		3,512,530	\	25,044,369	1	1,299,892		6,075,243	-	45,486,411
Amortization		147,097		372,990		296,031	1	1,262,387		174,890		316,994	-	2,570,389
Disposals				(11,929)		(190,161)		_		-		(14,474)	-	(216,564)
Accumulated amortization, end of year		1,451,862		8,610,673		3,618,400		26,306,756		1,474,782		6,377,763	_	47,840,236
Net carrying amount, end of year	_				,		,	, ,	,	, ,	ć	,	Ć (00 503	<u> </u>
,	\$	7,225,366	Ş	7,439,626	Ş	2,420,974	\$	18,895,800	Ş	1,289,854	Ş	11,147,202	\$ 699,503	\$ 49,118,325

December 31, 2019

6. Tangible Capital Assets - (continued)

										2018
Cost, beginning of	Land	Buildings	Vehicles		Roads	Fι	ırniture and equipment	Bridges and frastructure	ets under struction	Total
year Additions Disposals Transfers	\$ 8,444,816 172,577 - -	\$ 15,828,977 113,860 (490,717) (137,156)	\$ 5,390,318 15,244 (53,166)	\$	44,310,789 504,166 (33,390) 3,987	\$	2,349,031 262,355	\$ 16,294,584 1,039,832 (13,762) (29,459)	\$ 238,239 147,335 - (170,602)	\$ 92,856,754 2,255,369 (591,035)
Cost, end of year	8,617,393	15,589,276	5,352,396)	44,785,552	1	2,611,386	17,350,113	214,972	94,521,088
Accumulated amortization, beginning of year Amortization	1,161,705	8,250,383	3,277,161		23,837,527	1	1,133,643	5,775,797	-	43,436,216
Disposals	143,060 -	347,287 (348,058)	284,983 (49,614)	1	1,240,232 (33,390)	1	166,249	313,208 (13,762)	-	2,495,019 (444,824)
Accumulated amortization, end of year	1,304,765	8,249,612	3,512,530		25,044,369		1,299,892	6,075,243	-	45,486,411
Net carrying amount, end of year	\$ 7,312,628	\$ 7,339,664	\$ 1,839,866	\$	19,741,183	\$	1,311,494	\$ 11,274,870	\$ 214,972	\$ 49,034,677

December 31, 2019

7. Accumulated Surplus

Accumulated surplus consists of individual fund surplus and reserves as follows:

	2019	2018
Invested in tangible capital assets Tangible capital assets at cost less amortization Capital assets financed by long-term liabilities and to be funded in future years	\$49,118,325 \$ (3,598,870)	49,034,677 (3,924,537)
Total invested in capital assets	45,519,455	45,110,140
Funded (unfunded) post-employment benefits General deficit (Note 11) Ballinafad Recreation Centre Business Improvement Area Reserves and reserve funds (Note 8)	9,526 (42,711) 13,650 (7,909) 45,492,011 9,092,441	(1,927) (216,895) 13,650 (8,411) 44,896,557 8,224,960
Accumulated surplus	\$54,584,452 \$	53,121,517

December 31, 2019

8. Reserves and Reserve Funds Set Aside for Specific Purpose by Council

		2019	2018
Reserves Working funds Insurance, sick leave and WSIB Current purposes Capital purposes	\$	15,573 1,059,097 6,988,115	\$ 203,761 15,573 619,305 6,911,283
Reserve funds Modernization Current purposes Capital purposes Reserves and reserve funds set aside for specific purpose by Council	5	523,552 340,037 166,067 1,029,656	7,749,922 305,852 169,186 475,038

December 31, 2019

9. Grants

		Budget		2019	2018
Operating Province of Ontario Ontario Municipal Partnership Fund (OMPF) Modernization Main St. revitalization Other	\$	593,400 - - - 1,500	\$	593,300 602,673 35,290 45,740	\$ 593,400
		594,900		1,277,003	601,011
Government of Canada General government	1	-			50,000
Other Municipalities Economic development		25,000		25,489	21,402
Total operating grants		619,900	_	1,302,492	672,413
Tangible Capital Asset Province of Ontario Recreation OCIF top-up	1	10,000 258,604	إ	264,910	- 32,391
OCIF formula Other		-		189,326 32,585	164,408
	_	268,604		486,821	196,799
Government of Canada Federal gas tax Environmental services - FCM		520,000 -		220,363 61,250	487,885 -
		520,000		281,613	487,885
Other Municipalities Economic Development		-		-	52,572
Total tangible capital asset grants		788,604		768,434	737,256
Total grants	\$	1,408,504	\$	2,070,926	\$ 1,409,669

December 31, 2019

10. Other Income

		2019	2019	2018
		Budget	Actual	Actual
Penalties and interest on taxation	\$	320,000	335,856	\$ 312,136
Other penalties and interest		20,000	18,408	9,627
Davalanment charges and other contribution	nc	221 700	049 622	210 514

Development charges and other contributions 321,700 948,633 318,516 100,000 198,115 155,448 Investment income 363,000 218,935 Licenses, permits and rents 292,046 7,109 27,506 161,378 27,455 **Donations** 3,300 Gain on disposal of capital assets 1,083,300 Provincial aggregates levy 110,000 97,288 Other 102,200 430,804 177,260

\$ 1,340,200 **\$** 2,419,855 **\$** 2,399,965

December 31, 2019

11. Budgets

The budget adopted by Council was not prepared on a basis consistent with that used to report actual results (public sector accounting standards). The budget was prepared on a modified accrual basis while public sector accounting standards now require a full accrual basis. The following is a reconciliation of the budget approved by Council.

For comparative purposes, budget amounts reported on the Statement of Operations and Accumulated Surplus have been adjusted for amortization.

		2019	2019	2018
		Budget	Actual	Actual
Annual deficit (Page 6)	\$	667, <mark>9</mark> 96	\$ 1,462,935	\$ 1,875,664
Amandination		2 570 200	2 570 300	2 405 040
Amortization		2,570, <mark>389</mark>	2,570,389	2,4 <mark>9</mark> 5,019
Change in unfunded liabilities /	٨	\ -	(11,453)	(126,145)
Change in other surpluses	/\ _	-	(502)	19,498
	$/ \setminus$	\		
		3,238,385	4,021,369	4,264,036
Prior year general surplus		\	(216,895)	164,267
Net transfers (to) from reserves	1	(1,288,918)	(867,481)	(2,214,625)
Tangible capital acquisitions, disposals				
and write-down	L	(1,698,800)	(2,654,037)	(2,109,158)
Proceeds from long-term debt		75,000	-	-
Debt principal repayments		(325,667)	(325,667)	(321,415)
			<u> </u>	
General deficit (Note 7)	\$	-	\$ (42,711)	\$ (216,895)

December 31, 2019

12. Pension Agreements

The Town of Erin makes contributions to the Ontario Municipal Employees Retirement Fund (OMERS), which is a multi-employer plan, on behalf of 37 members of its staff of the Town of Erin. This plan is a defined benefit plan which specifies the amount of the retirement to be received by the employees based on the length of service and rates of pay. Employees and employers contribute jointly to the plan. The employer amount contributed to OMERS for 2020 by the Town of Erin was \$215,117 (2018 - \$248,151). The contribution rate for 2019 was 9.0% to 15.8% depending on age and income level (2018 - 9.0% to 15.8%).

OMERS is a multi-employer plan, therefore any pension plan surpluses or deficits are a joint responsibility of Ontario municipal organizations and their employees. As a result, the Town of Erin does not recognize any share of the OMERS pension surplus or deficit. The last available report for the OMERS plan was December 31, 2019. At that time the plan reported a \$3.40 billion actuarial deficit (2018 - \$4.19 billion actuarial deficit), based on actuarial liabilities of \$106.44 billion (2018 - \$99.06 billion) and actuarial assets of \$103.04 billion (2018 - \$94.87 billion). Ongoing adequacy of the current contribution rates will need to be monitored as the fluctuations in the financial markets may lead to increased future funding requirements.

December 31, 2019

13. Operations of School Boards and the County of Wellington

During the year, the following taxation revenue was raised and remitted to the school boards and the County of Wellington:

	2019	2018
School boards County of Wellington		4,691,273 4,234,492
	\$19,457,422 \$ 18	3,925,765
14. Trust Funds		
	2019	2018
Dufferin Pit Glenellen Well Program	\$ 24,348 \$ 71,834	23,845 70,072
	\$ 96,182 \$	93,917
15. Commitments		

16. Subsequent Events

various capital projects.

Subsequent to year end, the impact of COVID-19 in Canada and on the global economy increased significantly. As the impacts of COVID-19 continue, there could be further impact on the Town, its citizens, employees, suppliers and other third party business associates that could impact the timing and amounts realized on the Town's assets and future ability to deliver services and projects. At this time, the full potential impact of COVID-19 on the Town is not known. Although the disruption from the virus is expected to be temporary, given the dynamic nature of these circumstances, the duration of disruption and the related financial impact cannot be reasonably estimated at this time. The Town's ability to continue delivering non-essential services and employ related staff will depend on the legislative mandates from the various levels of government. The Town will continue to focus on collecting receivables, managing expenditures, and leveraging existing reserves and available credit facilities to ensure it is able to continue providing essential services to its citizens.

The Town of Erin has committed to spend approximately \$6,200,000 in 2020 and beyond on

December 31, 2019

17. Segmented Information

The Town of Erin is a diversified municipal government institution that provides a wide range of services to its citizens such as fire, water, recreational, and planning. Distinguishable functional segments have been separately disclosed in the segmented information. The nature of the segments and the activities they encompass are as follows:

Recreational and Cultural Services

This service area provides services meant to improve the health and development of the municipality's citizens. The municipality operates and maintains parks and arenas. The municipality also provides recreational programs.

Environmental

Environmental services consists of providing the municipality's drinking water. They ensure the municipality's water system meets all Provincial standards.

Health

The municipality provides cemetery services including cemetery maintenance and care.

Planning and Development

This department is responsible for planning and zoning including the Official plan. This service area also includes tourist information and promotion, business improvement area, weed control, and drainage.

Protection to Persons and Property

Protection is comprised of fire protection, conservation authority, emergency measures, animal control and building and structural inspection. The fire department is responsible to provide fire suppression service, fire prevention programs, training and education. The members of the fire department consist of volunteers. The building department provides a number of services including maintenance and enforcement of building and construction codes and review of all property development plans through its application process.

December 31, 2019

17. Segmented Information - continued

Transportation

Transportation is responsible for construction and maintenance of the municipality's roadways, bridges, parking areas and streetlighting.

General Government

This item related to the revenues and expenses that relate to the governance and operations of the municipality itself and cannot be directly attributed to a specific segment.

The accounting policies of the segments are the same as those described in the summary of significant accounting policies. Amounts that are directly attributable to a number of segment have been allocated on a reasonable basis as follows:

Taxation and payments-in-lieu

Allocated to those segments that are funded by these amounts based on the budget for the year

OMPF Grants

Allocated to segments based on the budget for the year.

December 31, 2019

For the year ended December 31	General Government	Protection Services	Т	ransportation Services	Environmental Services	ı	Health Services	creation and ural Services	Planning and Development	 2019 Total
Revenue Taxation Fees and user charges Specific grants OMPF grant Other revenue Gain on sale of assets	\$ 2,282,051 44,371 602,673 135,998 542,875 27,506	\$ 1,004,478 159,369 10,603 95,706 39,920	\$	2,770,084 \$ 6,000 742,474 244,961 254,167	1,254,526 81,387 - 172,142	\$	3,652 - 348 306	\$ 916,411 561,377 10,000 87,315 74,722	\$ 320,873 \$ 23,433 30,489 28,972 1,308,217	7,297,549 2,049,076 1,477,626 593,300 2,392,349 27,506
	 3,635,474	1,310,076		4,017,686	1,508,055		4,306	1,649,825	1,711,984	13,837,406
Expenses Salaries and benefits Interest on debt Materials and supplies Contracted services Other transfers Rents and financial expenses	1,249,619 - 452,863 322,529 1,100 4,341	694,996 66,383 460,088 125,023		977,086 36,233 1,775,449 607,947	64,112 - 1,115,592 135,914		3,033	521,387 4,963 568,259 43,481	157,360 - 262,335 153,957 -	3,664,560 107,579 4,637,619 1,388,851 1,100
Amortization	2,099,068	240,501 1,587,023		1,659,686 5,056,401	373,817 1,689,435		3,033	1,365,859	573,652	2,570,389
Annual surplus (deficit)	\$ 1,536,406	\$ (276,947)	\$	(1,038,715) \$	(181,380)	\$	1,273	\$ 283,966	\$ 1,138,332 \$	1,462,935


December 31, 2019

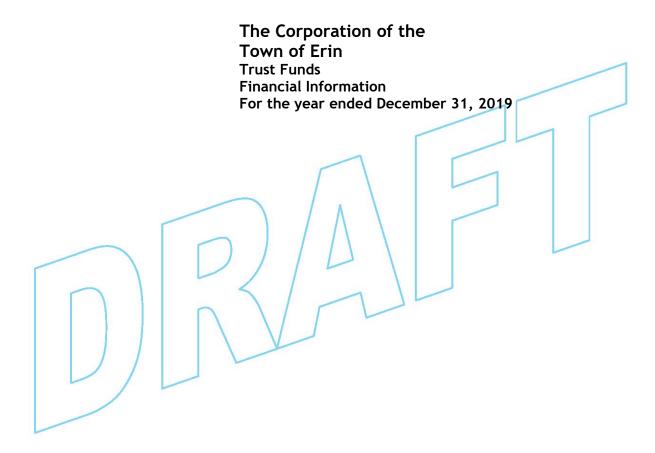
For the year ended December 31		General Government		Protection Services	,	Transportation Services		Environmental Services		Health Services		Recreation and Itural Services	Planning and Development	2018 Total
Revenue														
Taxation	\$	2,222,780	\$	963,093	\$	2,890,319	\$	21,208	\$	3,630	\$	604,718 \$	274,343 \$	6,980,091
Fees and user charges		40,077		150,319		61,466		1,497,386		-		600,077	34,260	2,383,585
Specific grants		50,000		· -		652,294		-		-		7,610	73,974	783,878
OMPF grant		130,600		98,157		274,274		2,160		370		61,632	26,207	593,400
Other revenue		470,749		35,072		117,198		56,848		25		34,079	574,694	1,288,665
Gain on sale of assets		1,083,300		<u> </u>		<u> </u>		· -				1	-	1,083,300
		2 007 504		4 244 444		2 005 554		1 577 (02		4.025		4 200 444	002.470	42 442 040
		3,997,506		1,246,641		3,995,551		1,577,602		4,025		1,308,116	983,478	13,112,919
Expenses								/ . \						
Salaries and benefits		1,315,954		692,589		900,418	1	552,600				565,277	161,899	4,188,737
Interest on debt		-		66,871		40,632		/ / / \.		_		6,089	-	113,592
Materials and supplies		434,972		550,918		1,740,431		629,252		1,416		260,045	200,326	3,817,360
Contracted services		212,971		17,381	1	348,719		32,045		- 1,110		26,497	36,326	673,939
Rents and financial		212,771		17,501	1	9.0,7		52,015	1			20, 177	30,320	0,3,,3,
expenses		8,356		62				1	1			581	-	8,999
Amortization		60,396		220,727		1,628,922	1	374,324		-		210,650	-	2,495,019
		2,032,649		1, <mark>548,5</mark> 48		4,659,122	V	1,588,221		1,416		1,069,139	398,551	11,297,646
Annual surplus	_	4 04 4 057	۸ ا	(204 007)	_	(((2, 574)	,	(40, (40)		2 (00	,	220 077 6	504 007 ¢	4 045 070
(deficit)	\$	1,964,857	Ş	(301,9 <mark>07</mark>)	۷_	(663,571)	١,	(10,619)	\$	2,609	<u>۵</u>	238,977 \$	584,927 \$	1,815,273

The Corporation of the Town of Erin Schedule of Deferred Revenue

For the year ended December 31, 2019

	Opening	Cor	ntributions Received	lnv	estment Income	R	Revenue Recognized	Ending
Obligatory Reserve Funds	i							
Development charges	\$ 1,707,337	\$	184,355	\$	45,807	\$	(948,633)	\$ 988,866
Federal Gas Tax	298,063		696,440		7,298		(220, 363)	781,438
Recreational land	916,831		62,500		22,373		-	1,001,704
OCIF Top Up Grant	845,757		-		20,655		(264,910)	601,502
OCIF Formula Grant	-		258,604		3,087		(189, 326)	72,365
Main St. Revitalization	48,085		-		1,030		(35,290)	13,825
Drainage levy	16,437		-		402		-	16,839
	\$ 3,832,510	Ś	1,201,899	Ś	100,652	\$(1,658,522)	\$3,476,539







Tel: 519-941-0681 Fax: 519-941-8272 www.bdo.ca BDO Canada LLP 163 First St. Orangeville, ON L9W 3J8

Independent Auditor's Report

To the Members of Council, Inhabitants and Ratepayers of the Corporation of the Town of Erin

Opinion

We have audited the financial information for the trust funds of the Corporation of the Town of Erin (the Entity), which comprise the balance sheet as at December 31, 2019, the statement of continuity of the trust funds for the year then ended, and a summary of significant accounting policies and other explanatory information.

In our opinion, the financial information presents fairly, in all material respects, the financial position of the trust funds of the Corporation of the Town of Erin as at December 31, 2019 and the continuity of the trust funds for the year then ended in accordance with Canadian public sector accounting standards.

Basis for Opinion

We conducted our audit in accordance with Canadian generally accepted auditing standards. Our responsibilities under those standards are further described in the *Auditor's Responsibilities for the Audit of the Financial Information* section of our report. We are independent of the Entity in accordance with the ethical requirements that are relevant to our audit of the financial information in Canada, and we have fulfilled our other ethical responsibilities in accordance with these requirements. We believe that the audit evidence we have obtained is sufficient and appropriate to provide a basis for our opinion.

Responsibilities of Management and Those Charged with Governance for the Financial Information

Management is responsible for the preparation and fair presentation of this financial information in accordance with Canadian public sector accounting standards, and for such internal control as management determines is necessary to enable the preparation of financial information that are free from material misstatement, whether due to fraud or error.

In preparing the financial information, management is responsible for assessing the Entity's ability to continue as a going concern, disclosing, as applicable, matters related to going concern and using the going concern basis of accounting unless management either intends to liquidate the Entity or to cease operations, or has no realistic alternative but to do so.

Those charged with governance are responsible for overseeing the Entity's financial reporting process.



Auditor's Responsibilities for the Audit of the Financial Information

Our objectives are to obtain reasonable assurance about whether the financial information as a whole are free from material misstatement, whether due to fraud or error, and to issue an auditor's report that includes our opinion. Reasonable assurance is a high level of assurance, but is not a guarantee that an audit conducted in accordance with Canadian generally accepted auditing standards will always detect a material misstatement when it exists. Misstatements can arise from fraud or error and are considered material if, individually or in the aggregate, they could reasonably be expected to influence the economic decisions of users taken on the basis of this financial information.

As part of an audit in accordance with Canadian generally accepted auditing standards, we exercise professional judgment and maintain professional skepticism throughout the audit. We also:

- Identify and assess the risks of material misstatement of the financial information, whether due to fraud or error, design and perform audit procedures responsive to those risks, and obtain audit evidence that is sufficient and appropriate to provide a basis for our opinion. The risk of not detecting a material misstatement resulting from fraud is higher than for one resulting from error, as fraud may involve collusion, forgery, intentional omissions, misrepresentations, or the override of internal control.
- Obtain an understanding of internal control relevant to the audit in order to design audit procedures that are appropriate in the circumstances, but not for the purpose of expressing an opinion on the effectiveness of the Entity's internal control.
- Evaluate the appropriateness of accounting policies used and the reasonableness of accounting estimates and related disclosures made by management.
- Conclude on the appropriateness of management's use of the going concern basis of accounting and, based on the audit evidence obtained, whether a material uncertainty exists related to events or conditions that may cast significant doubt on the Entity's ability to continue as a going concern. If we conclude that a material uncertainty exists, we are required to draw attention in our auditor's report to the related disclosures in the financial statements or, if such disclosures are inadequate, to modify our opinion. Our conclusions are based on the audit evidence obtained up to the date of our auditor's report. However, future events or conditions may cause the Entity to cease to continue as a going concern.
- Evaluate the overall presentation, structure and content of the financial statements, including the disclosures, and whether the financial statements represent the underlying transactions and events in a manner that achieves fair presentation.

We communicate with those charged with governance regarding, among other matters, the planned scope and timing of the audit and significant audit findings, including any significant deficiencies in internal control that we identify during our audit.

Chartered Professional Accountants, Licensed Public Accountants

Orangeville, Ontario October 6, 2020

The Corporation of the Town of Erin Trust Funds Balance Sheet

December 31, 2019

Assets	Dufferin Pit	Glenellen Well	2019 Total	2018 Total
Current Cash Investments (Note 2)	\$ 22,567 1,781	\$ 3,575 \$ 68,259	26,142 \$ 70,040	26,049 67,868
	24,348	71,834	96,182	93,917
Fund Balance	\$ 24,348	\$ 71,834 \$	96,182 \$	93,919

December 31, 2019

	Dufferin Pit	Glenellen Well	2019 Total	2018 Total
Balance, beginning of the year	\$ 23,845	\$ 70,072 \$	93,917 \$	90,745
Interest earned	503	1,762	2,265	3,172
Balance, end of the year	\$ 24,348	\$ 71,834 \$	96,182 \$	93,917



December 31, 2019

1. Summary of Significant Accounting Policies

Management Responsibility

The management of the Corporation of the Town of Erin Trust Funds has prepared and is responsible for the integrity, objectivity and accuracy of the financial information. The Council reviews and approves the financial information.

Basis of Accounting

The financial information has been prepared in accordance with Canadian public sector accounting standards as established by the Public Sector Accounting Board of Chartered Professional Accountants of Canada as prescribed by the Ministry of Municipal Affairs and Housing.

Revenue and expenses are reported on the accrual basis of accounting. The accrual basis of accounting recognizes revenues as they become available and measurable; expenses are recognized as they are incurred and measurable as a result of receipt of goods or services and the creation of a legal obligation to pay.

Use of Estimates

The preparation of financial information in accordance with Canadian public sector accounting standards requires management to make estimates that affect the reported amounts of assets and liabilities at the date of the financial information, and the reported amounts of revenues and expenses during the reporting period. By their nature, these estimates are subject to measurement uncertainty and actual results could differ from management's best estimates as additional information becomes available in the future.

Basis of Consolidation

These trust funds have not been consolidated with the financial statements of the municipality.

2. Investments

The total investments of \$70,040 (2018 - \$67,868) reported on the Balance Sheet at cost have a market value of \$70,040 (2018 - \$67,868) at the end of the year.